

Peaking Action - an RSI Perspective Volume VI

The market commentary contained in this document represents the opinions of the author. Such opinions are subject to change without notice. Principals and employees of United-ICAP may or may not trade in the commodities discussed in this document, taking positions similar or opposite to the positions discussed herein. The information contained in this document is taken from sources we believe to be reliable, but it is not guaranteed by us as to the accuracy or completeness thereof and is sent to you for information purposes only. Commodity trading involves risk and is not for everyone. Any trade recommendations contained in this document are generated by Brian LaRose who is a registered futures broker with United-ICAP (ICAP Corporates LLC) and are intended to be a solicitation to enter into the recommended trades through United-ICAP (ICAP Corporates LLC) as futures broker.

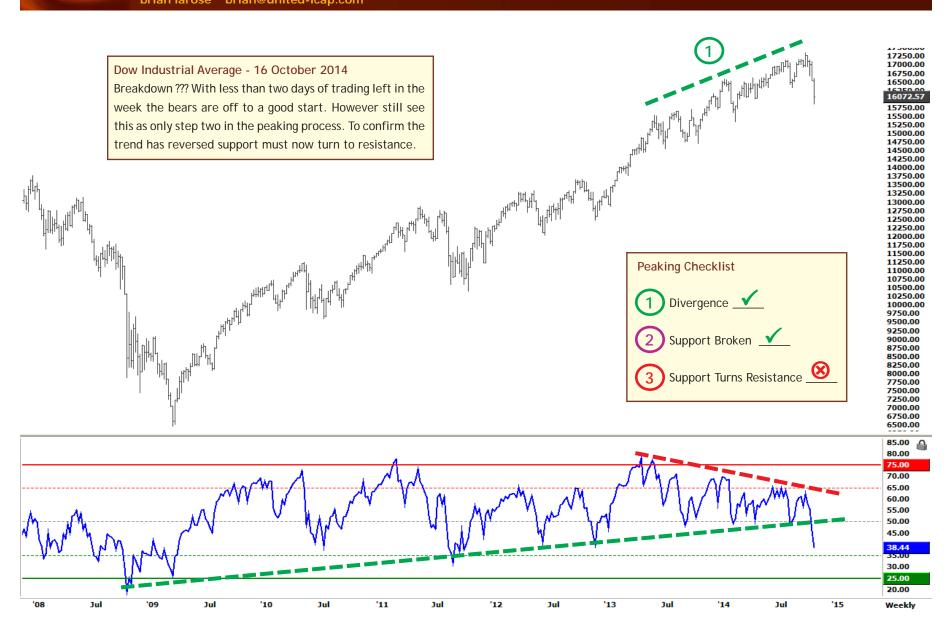


Dow Jones Industrial Average





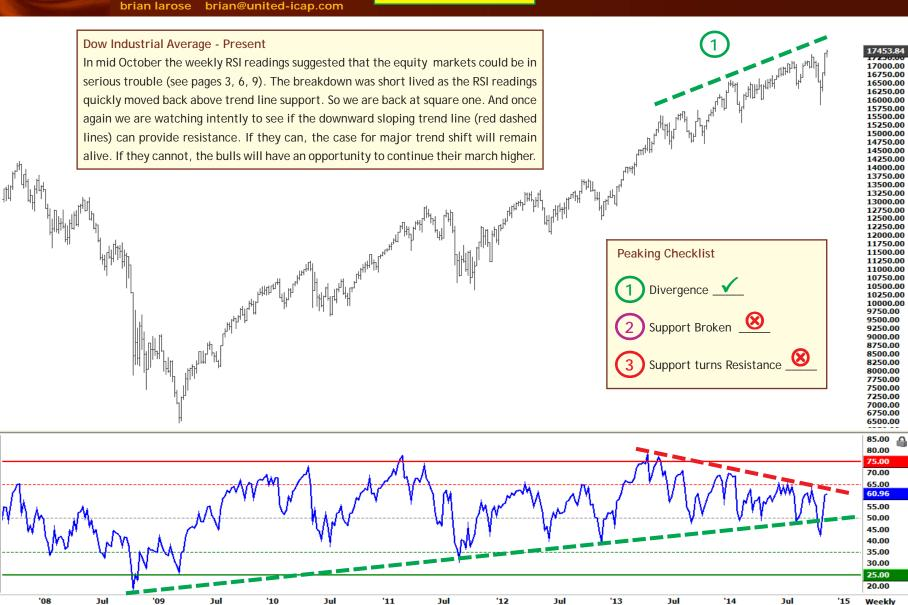
Peaking Action - An RSI Perspective Thursday 16 October 2014







Weekly





S&P 500



Peaking Action - An RSI Perspective Thursday 16 October 2014











Nasdaq Composite





Peaking Action - An RSI Perspective Thursday 16 October 2014









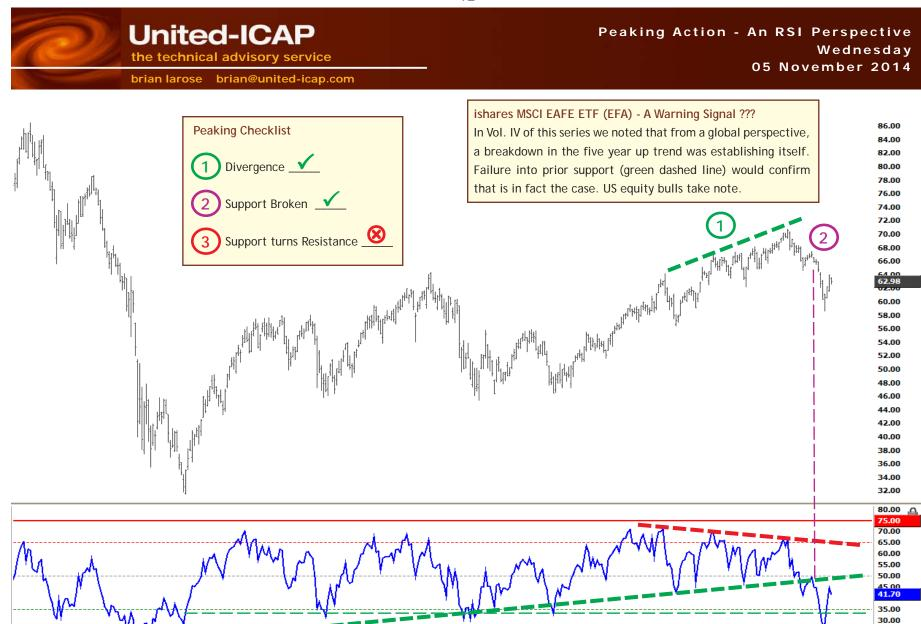
iShares MSCI EAFE ETF (EFA)

Investment Objective

The Ishares MSCI EAFE ETF (EFA) seeks to track the investment results of an index composed of large- and mid-capitalization developed market equities, excluding the U.S. and Canada.

www.ishares.com/us/products/239623/ishares-msci-eafe-etf

Geographic Exposure*	
Japan	20.87%
United Kingdom	17.53%
Switzerland	9.67%
France	9.57%
Germany	8.58%
Australia	8.06%
Netherlands	4.75%
Spain	3.55%
Sweden	2.97%
Hong Kong	2.83%
Italy	2.31%
Denmark	1.55%
Singapore	1.46%
Belgium	1.25%
Other	4.45%
*As of 06 October 2014	



'08

Jul

'09

Jul

'10

Jul

'11

Jul

'12

Jul

'13

Jul

'14

Jul

25.00 20.00 15.00

Weekly

'15